OSU Center for Health Sciences Security and Safety Training for Employees



Chief of Security

Meagan Robertson 918-625-8592

meagan.robertson@okstate.edu chs.security@okstate.edu

CHS Campus

Employee Nurse

Jennifer Nachbor 918-582-1980

jennifer.nachbor@okstate.edu

Health Care Center

Safety Manager

Patty White

918-561-8391

patty.white@okstate.edu

Huston Center 5th floor

Director of Human Resources/Title IX Coordinator

Tina Tappana 918-594-8105

tina.tappana@okstate.edu

OSU-Center for Health Sciences and OSU Tulsa

Security Officers

9 TOTAL

 Officer 	Dennis	Grill
-----------------------------	---------------	-------

- Officer Kurtis Geiger
- Officer Tyler Austin
- Officer Mike Kunze
- Officer Kari Blackheart
- Officer Corey Chance
- Officer David Reynolds
- Officer Lucas Hunsucker

918-625-8592 918-625-8592 918-625-8592 918-625-8592 918-625-8592 918-625-8592 918-625-8592

Security Department 1111 W. 17th Street Tulsa, Ok 74107 First Floor in CAME Building

- Security Department is operation 24/7 all year.
 - Including all Holidays
- ALL EMERGENCY SITUATIONS CALL SECURITY AT 918-625-8592

Security's email is chs.security@okstate.edu

Security Requirements

ID Badges

- MUST be worn and visible while in CHS Buildings
 - Badges are free
 - Badges do expire every year as a Security procedure
 - Lost or Stolen report immediately

Parking Permits

- MUST be on employees vehicle while on CHS Property
 - Permits are free
 - Permits need to be placed under rearview mirror
 - DO NOT park in spaces that say RESERVED

Cont. Vehicles

- Vehicles left in parking lots overnight
 - MUST have parking permits
 - Owner should notify Security
 - Location, Description, Duration
 - Patient who have been transported to hospital
 - Notify Security so it does not get towed
 - Location, Description, Duration

Security Services

- Security assists with car jumps
 - All vehicles on OSU-CHS property
 - MUST SIGN LIABILITY WAVIER
- Security assists with tire Changes
 - All vehicles on OSU-CHS property
 - MUST SIGN LIABILITY WAVIER
- Security safety escorts are available 24 hours a day
 - TO and FROM Buildings
- Security will wait until tow truck arrives
- Security Maintains lost and found
 - Items are logged into a tracking system
 - Photographed
 - Property must be signed out upon return

Panic Alarms or Emergency Calls

- Know where the panic alarms are
- Try to call Security 918-625-8592
 - In case the alarm failed

- Stay on the phone
 - Describe what is happening, who, what and where

Suspicious Activity

Call immediately

DO NOT WAIT!

- MENTALLY ILL
 - Suicidal Intentions (SI)
 - Community Outreach Psychiatric Emergency Services COPES
 - Crisis Line 918-744-4800

Cont. Suspicious Activity

- Abandon Bags
 - DO NOT OPEN
 - Call Security

Court Orders/Protective Orders

- Security needs to be notified
 - Copies
 - All Details that may help
- Safety Place

Title IX Issues

- When and How to Report
- Any Harassment

Tina Tappana

Director of Human Resources

Title IX Coordinator

Oklahoma State University Center for Health Sciences and OSU Tulsa

Tina.Tappana@okstate.edu

918-594-8105

Security Alerts

- Cowboy Alert
 - Sign up through Okey account
- Via Text, Email and Phone call

- Rave Guardian App. for Cell phone
 - Free
 - Mobile panic button
- https://health.okstate.edu/about/security/cowboy-guardian/html
 - Mobile panic alarm



We always need to err on the side of caution.

Being Inconvenienced is a small price to pay if Safety!!

Emergency Planning

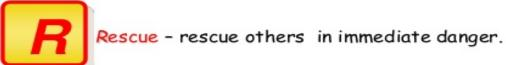
- Each Department should have a clear plan in place.
- · Each Department should have a backup plan.
 - Employees must be educated about the plan.
 - Employees must training the plan.
 - Train how you fight
 - Drills

Accountability

Fire Evacuation

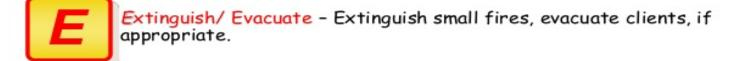
Fire Emergency Response

Remember to RACE during a fire









To use a fire extinguisher

Remember the acronym - P.A.S.S.



- ✓ Pull the pin.
- Aim the nozzle.
- Squeeze the handle.
- ✓ Sweep side to side at the base of the fire.

Fire

- Designated area to meet
- Head Count
- Do not jump into the your car and leave
- We need to be accountable for everyone
 - Security are not Fire Fights they cannot enter the building to pull you out.
 - Leave belongings
 - Do not re-enter the building

Bomb Threats

- Checklist at each phone
- Make sure to follow the list as much as possible.



Severe Weather

- Storm Ready Campus
 - Officers are monitoring weather in dispatch office

- 10 mile perimeter around Main CHS Campus
- Cowboy alert sends out warning via National Weather Service

Know where to seek shelter

ACTIVE SHOOTER TIPS

SITUATIONAL AWARENESS

 Situational awareness involves being aware of your immediate surroundings and the impact of your or other's actions as it relates to the well-being of yourself and those around you.

Plan Plan Plan

3 STEPS TO FOLLOW



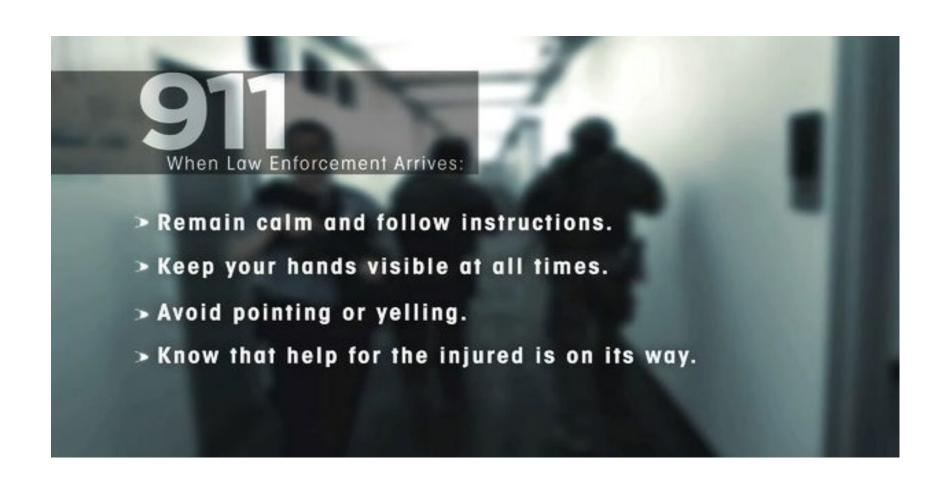
EVACUATE (IF POSSIBLE)

RUN

When an active shooter is in your vicinity:

- If there is an escape path, attempt to evacuate.
- > Evacuate whether others agree to or not.
- Leave your belongings behind.
- > Help others escape if possible.
- Prevent others from entering the area.
- > Call 911 when you are safe.

ONCE YOU HAVE ESCAPED



LOOK FOR WAYS/OBJECTS TO HELP BARRICADE DOORS



LAST RESORT



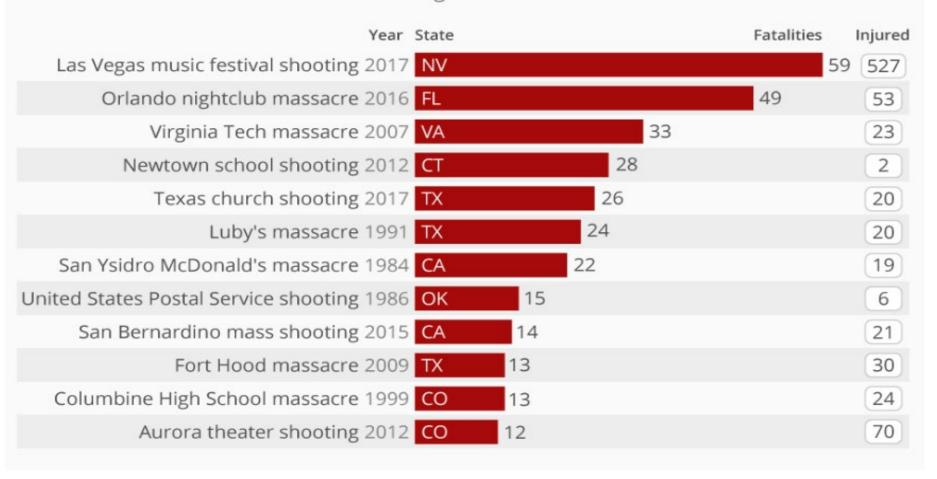






Worst Mass Shootings in America

Number of victims of the worst mass shootings in the United States between 1982 and Nov 2017



REPORT INJURIES

Notify Security

 Security will create a report that is submitted to Safety to investigate

Other Resources

 Security website <u>https://.okstate.edu/about/security/index.html</u>

Has Clery Information

Conveying CHS-Security's Mission Statement

To provide a safe and secure work place

Establishing a relationship between Security,
 Safety and Employees

 Security's ultimate goal is to serve and protect individuals while on campus

QUESTIONS